# PERGO.

VINYL PLANKS & TILES COLLECTIONS 2023

COLLECTION BOOK





# FLOORS FOR REAL LIFE

At Pergo we build strikingly beautiful, extremely hardwearing floors. No shortcuts, no compromises, just the best in Scandinavian function, design and engineering. We invented laminate flooring and in fact, we've been innovating floors that have gone from strength to strength since the 1970's. Floors that are easy to install and maintain. And with one of the widest ranges around in wood, vinyl and laminate, you're sure to find the perfect one for you.

Come in and look around.

# ADDITIVES IN OUR VINYL FLOORING CONTAIN NO HARMFUL SUBSTANCES AND ARE 100% ORTHO-PHTHALATE FREE.

# SUSTAINABLE. NATURALLY.

We produce flooring as sustainable as possible, constantly innovating to minimise the potential impact on our planet. As the inventors of laminate flooring, we're proud to be the first producer to receive the Nordic Swan label and EU Ecolabel for a floor.

### VINYL COMPONENTS

There are 3 key ingredients in a Pergo vinyl floor. ±40% chalk, a material abundantly available in nature, ±25% internally recycled PVC generated from our own production waste and ±25% new PVC, made from chlorine (common salt) and ethylene (crude oil).

### DURABLE PRODUCTS

We do everything possible to ensure our vinyl flooring will last a very long time, up to 25 years or even lifetime. Our R&D team is working hard to find alternative solutions with more sustainable materials.

### ORTHO-PHTHALATE FREE

Additives in our vinyl flooring contain no harmful substances and are 100% ortho-phthalate free. You can be confident they are completely safe for you and your children.

### CIRCULAR ECOSYSTEM

99% of our own industrial waste is recycled through our internal production process. We do not unnecessarily burn or dump materials and we operate our own internal closed circuit. This means our production facility takes its responsibility and almost no waste is lost or destroyed.

## CLEAN AIR INDOORS

We spend lots of time indoors, and there are many things that influence air quality, like ventilation, cleaning agents, candles, and even your furnishing materials and flooring. We produce flooring in-house so we know exactly which materials are involved and we can control emissions of harmful substances. VOC emissions of our vinyl floors are lower than the European norm, resulting in an A+ rating and M1 label for very low emissions.

## INVESTING IN WIND ENERGY

Our Rigid vinyl flooring factory runs on green energy, generated by three of our own windmills. These produce an annual total of 12,600 MWh of green energy, equating to the annual energy consumption of 3,490 European households.

UNILIN, the group behind Pergo, has invested in two biomass plants where wood waste is converted into energy. This enables us to run our production on 24% green/renewable electricity and 74% green heat at a group level in 2021.







# WHY PERGO VINYL FLOORS

Our vinyl floors are the combination of Scandinavian minimalism with maximal choice. From soothing beige to calming greys, from cool tiles to warm oak, there's a Pergo vinyl floor to match your style – and all your needs.

Soft, silent and beautiful to walk on, yet ultra-strong, resistant and waterproof. Pergo vinyl floors make sure your hallway and other hard-wear areas look bright and welcoming. What's more, they're ortho phtalate-free, so you can safely leave the kids playing on the floor while you relax.

Whether you're into DIY or use a professional company, installing your vinyl floor is easy. You can even install our Rigid vinyl floors on uneven surfaces, and some even have underlay attached already. Now that's smart – and simple.



VORMA V4524-40286 BEIGE CENTURY OAK



SOFT, SILENT AND WARM For you, your kids and your pets.



# WATER RESISTANT AND EASY TO CLEAN

The AquaSafe technology gives your floor a watertight\* surface making it really easy to clean.



## HIGH RESISTANCE TO IMPACT Extra-strong core and extra-resistant top layer for high impact resistance, greater durability and longer life.



## HIGH RESISTANCE TO WEAR A floor that will last for years and years to come. All thanks to the superior top layer, which has excellent resistance



**RENOVATION FRIENDLY** You can install Rigid on a tile floor or a slightly uneven subfloor\*\*. This makes it

an excellent choice for

renovation projects.

to wear.



# Hotspot proof – can be installed in rooms with strong sunlight without the floor raising.

\*tested according to ISO 4760 (no leakage) and is not following EN13553 standards designed for welded resilient floor coverings. \*\*for requirements, please advise floor installation instructions on website: pergo.com. \*\*\*for full warranty go to Pergo.com.



# LIKE NATURE

You wouldn't believe it's not the real thing. Floors with a look and feel inspired by nature itself.



# NEW – INTEGRATED UNDERLAY

EASY TO INSTALL

move in.

Fast, easy installation

with Uniclic<sup>®</sup> or Unizip<sup>®</sup> click

system. Just click in - then

All our Pad Pro floors have an attached underlay, which makes your installation unbeatably fast and easy.



# PROFESSORIES

# ACCESSORIES FOR A PERFECT RESULT

From faultless installation, to seamless finishing and worry-free maintenance of your beautiful new floor.



# LIFETIME WARRANTY

All Pergo Rigid floor have a lifetime warranty\*\*\*, so that you can enjoy your floors without worry.



# **NEW PAD PRO:** THE SMARTER, FASTER WAY TO INSTALL YOUR FLOOR

All of our Rigid click floors come with the underlay pre-attached<sup>\*</sup>, to make installing floors smarter, speedier and easier.

Specially designed for professional installers in multi housing projects, and enthusiasts who want to install more square metres in a day. Another advantage with the Pad Pro is that it gives great sound reduction to neighbouring rooms. Creating added comfort in your home.



\*Namsen & Viskan collections are also available without underlay pre-attached.



# SHORT TO WORRY ABOUT WATER

\* Tested according to ISO 4760 (no leakage) and is not following EN13553 standards designed for welded resilient floor coverings

QUICK AND EASY INSTALLATION A really fast way to install your floor even if you're not a professional.

NO NEED FOR SEPARATE UNDERLAY There is no need for sub-work, just go straight on with the floors.

SUPERIOR SOUND REDUCTION TO NEIGHBOURING ROOMS The underlay is perfectly attached and gives optimal acoustics.

GREAT SUPPORT TO THE UNICLIC CLICKSYSTEM

Impact sound reduction .... (Vorma Pad Pro, Glomma Pad Pro)

Impact sound reduction (Namsen Pad Pro, Viskan Pad Pro)  $\bullet \bullet \bullet \bullet \circ$ 

# **PRODUCT INFORMATION RIGID CLICK**



1. SUPERIOR PROTECTIVE TOP LAYER FOR SCRATCH, STAIN AND WEAR RESISTANCE - EXTRA MATT FOR AUTHENTIC LOOK.

2. FINE PRINTED VINYL DECOR LAYER.

- 3. FLEXIBLE VINYL LAYER FOR A SOUND ABSORBING, SOFT, WARM AND COMFORTABLE FEELING.
- 4. RIGID COMPOSITE CORE THAT MAKES LEVELLING OF SOME SUBFLOORS UNNECCESSARY. TWO GLASSFIBRE REINFORCED RIGID LAYERS PREVENT THE FLOOR FROM CUPPING.

# NEW UNIZIP<sup>®</sup>: HASSLE-FREE HERRINGBONE **INSTALLATIONS**

ONE PANEL HERRINGBONE SOLUTION The Unizip<sup>®</sup> technology makes it possible to lay a herringbone floor with only one type of panel.

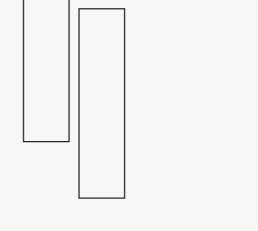
REDUCE MISTAKES DURING INSTALLATION Easy Angle-Snap installation. Better and easier installation experience.






# **VINYL PLANKS & TILES** COLLECTIONS

Transform the feeling of your entire room. Make it wider, narrower, longer, darker or lighter depending on which size and colour you choose – the options are endless.




VORMA PAD PRO 630 × 126 × 5+1 mm GLOMMA PAD PRO



1494 × 209 × 5+1 mm

NAMSEN PAD PRO 1251 × 189 × 4+1 mm PRO 1251 × 189 × 4 mm


VISKAN PAD PRO 610 × 303 × 4+1 mm PRO 610 × 303 × 4 mm





VORMA V4524-40217 DARK NORWEGIAN OAK

# VORMA

PAD PRO 630 × 126 × 5+1 MM | 4-WAY BEVEL 10 PANELS/PACK | 0,794 M<sup>2</sup>/PACK 108 PACK/PALLET | 85,7304 M<sup>2</sup>/PALLET













630 × 126 × 5+1 MM 4-WAY BEVEL

LIGHT NORWEGIAN OAK









630 × 126 × 5+1 MM 4-WAY BEVEL

BEIGE NORWEGIAN OAK







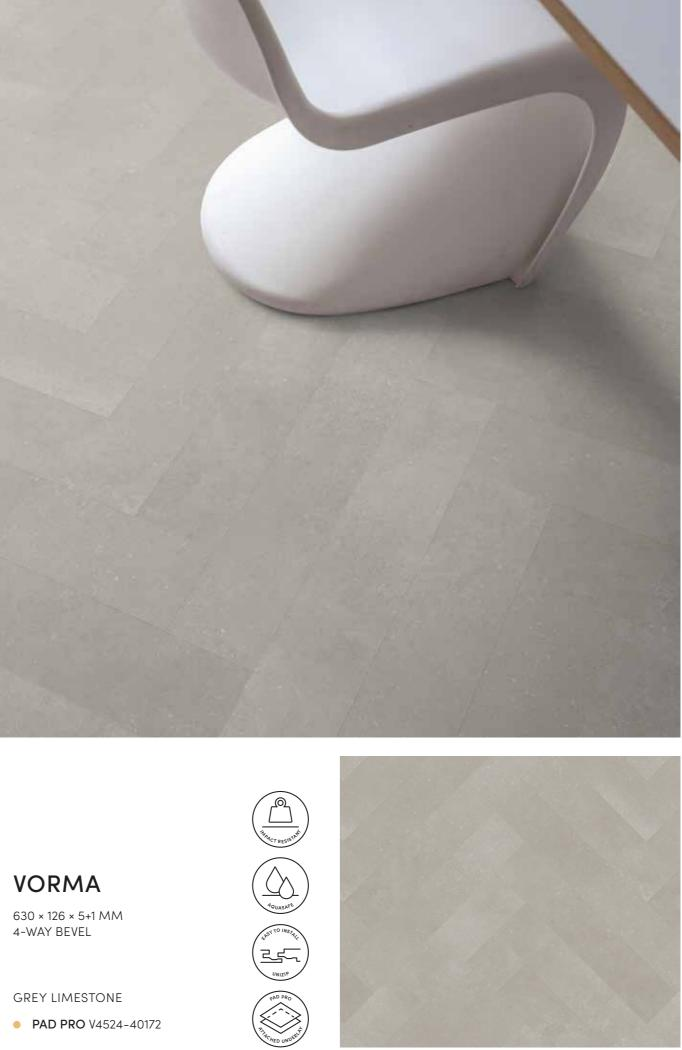


630 × 126 × 5+1 MM 4-WAY BEVEL

DARK CENTURY OAK









630 × 126 × 5+1 MM 4-WAY BEVEL

BEIGE LIMESTONE





GLOMMA V4431-40177 WHITE SCOTTISH OAK

# GLOMMA


 PAD PRO 1494 × 209 × 5+1 MM | 4-WAY BEVEL

 6 PANELS/PACK | 1,873 M²/PACK

 52 PACK/PALLET | 97,421 M²/PALLET







# 4QUASAFE

WHITE SCOTTISH OAK

• PAD PRO V4431-40177




1494 × 209 × 5+1 MM 4-WAY BEVEL

WHITE SWAMP OAK

GLOMMA








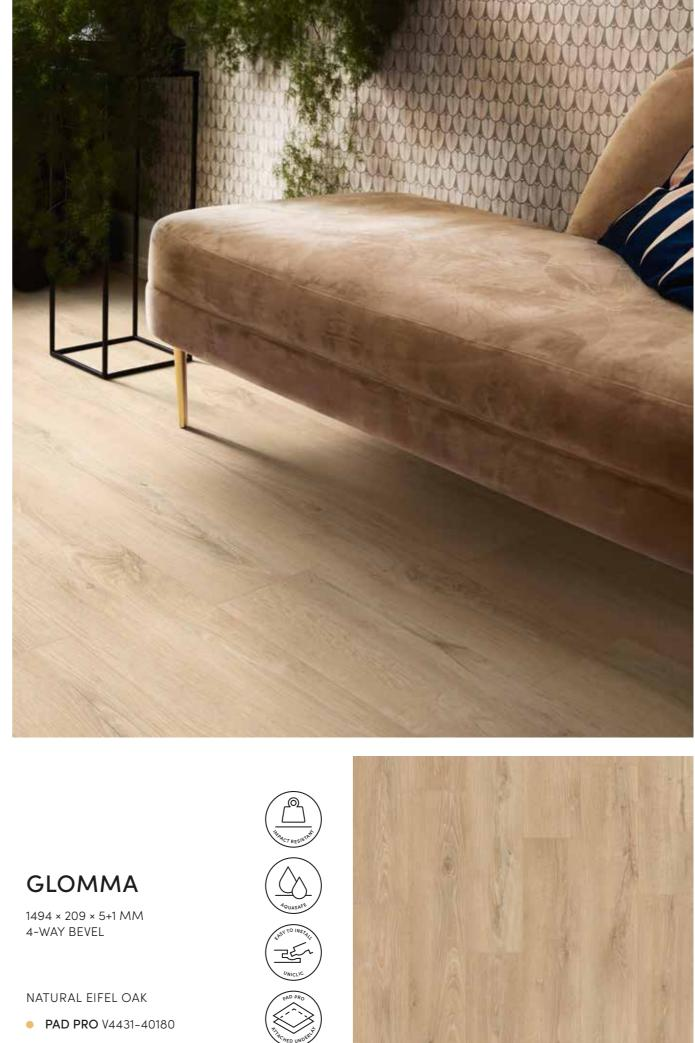
# GLOMMA

1494 × 209 × 5+1 MM 4-WAY BEVEL

GREY EIFEL OAK













# GLOMMA

1494 × 209 × 5+1 MM 4-WAY BEVEL

NATURAL SWAMP OAK





# 

# GLOMMA

1494 × 209 × 5+1 MM 4-WAY BEVEL

NATURAL IRISH OAK

PAD PRO V4431-40183





# GLOMMA

1494 × 209 × 5+1 MM 4-WAY BEVEL

PALE TEMPER OAK








# 25

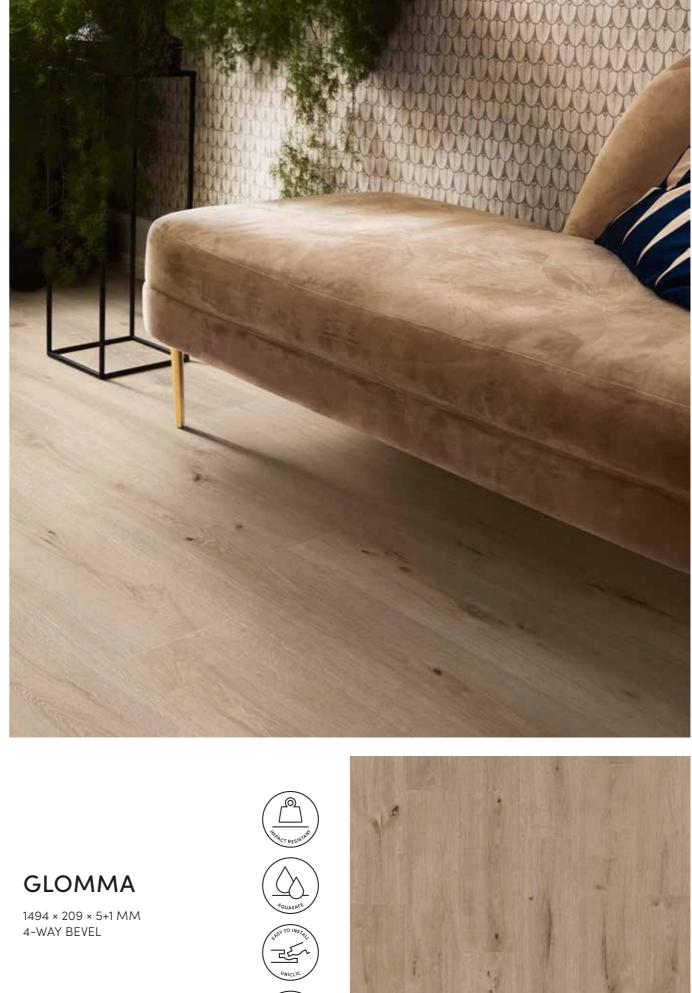


# GLOMMA

1494 × 209 × 5+1 MM 4-WAY BEVEL

WARM MOSS OAK





GREIGE IRISH OAK

• PAD PRO V4431-40184





# GLOMMA

1494 × 209 × 5+1 MM 4-WAY BEVEL

WARM SWAMP OAK










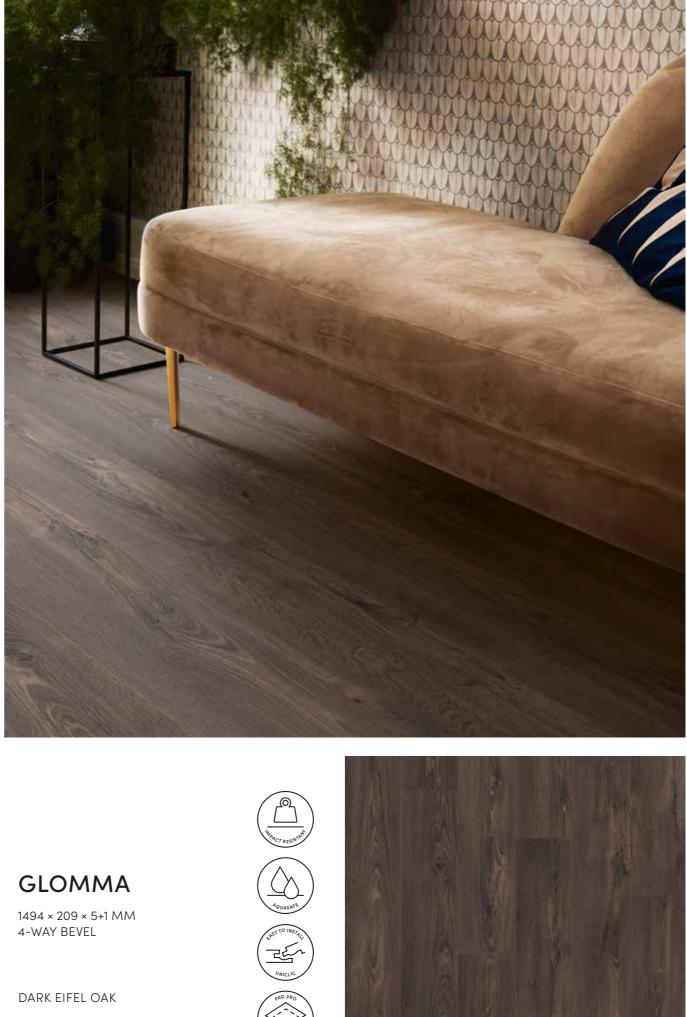
# GLOMMA

1494 × 209 × 5+1 MM 4-WAY BEVEL

BROWN EIFEL OAK







# -Z

• PAD PRO V4431-40178



GLOMMA

1494 × 209 × 5+1 MM 4-WAY BEVEL

DARK TEMPER OAK





NAMSEN V4207-40226 LIGHT LAKELAND OAK

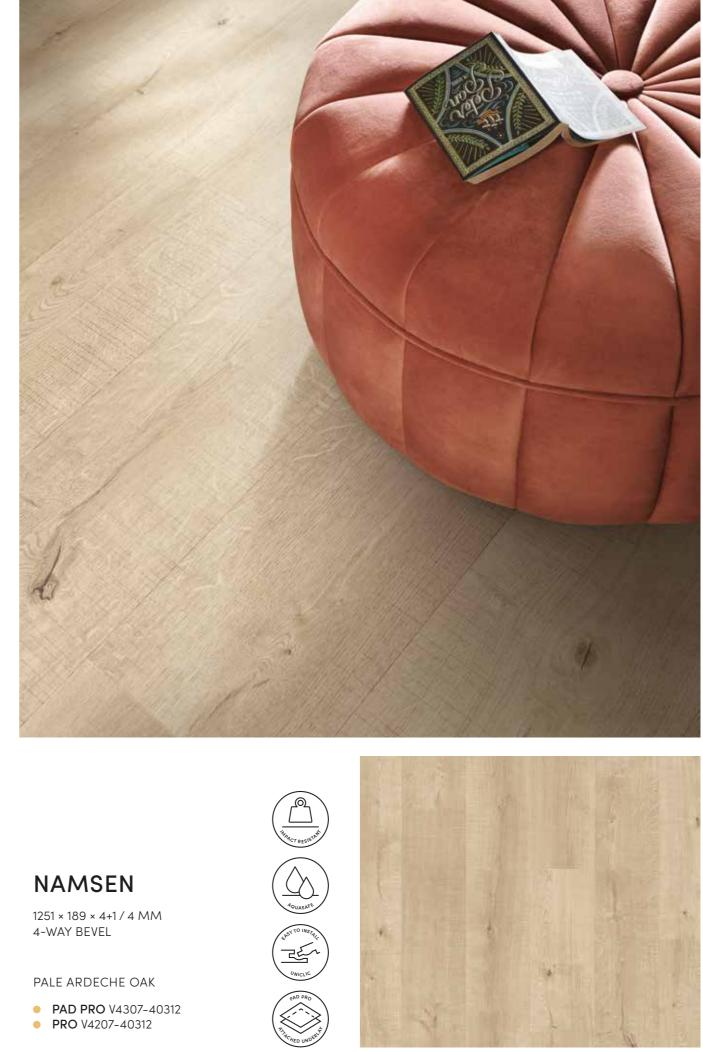
# NAMSEN

**PAD PRO** 1251 × 189 × 4+1 MM | 4-WAY BEVEL 9 PANELS/PACK | 2,128 M<sup>2</sup>/PACK 44 PACK/PALLET | 93,630 M<sup>2</sup>/PALLET

**PRO** 1251 × 189 × 4 MM | 4-WAY BEVEL 12 PANELS/PACK | 2,837 M<sup>2</sup>/PACK 44 PACK/PALLET | 124,840 M<sup>2</sup>/PALLET







# AQUASAFE. UNICLIC



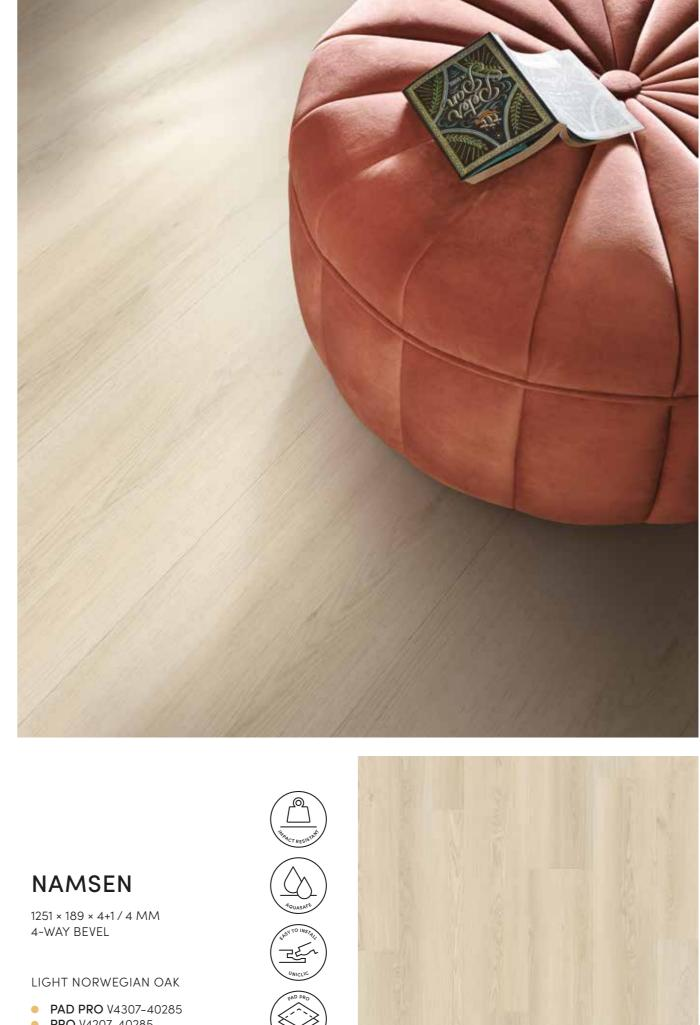
# NAMSEN

1251 × 189 × 4+1 / 4 MM 4-WAY BEVEL

WHITE NORWEGIAN OAK

- PAD PRO V4307-40310
- PRO V4207-40310





# Poussare. UNICLIC

• **PRO** V4207-40285



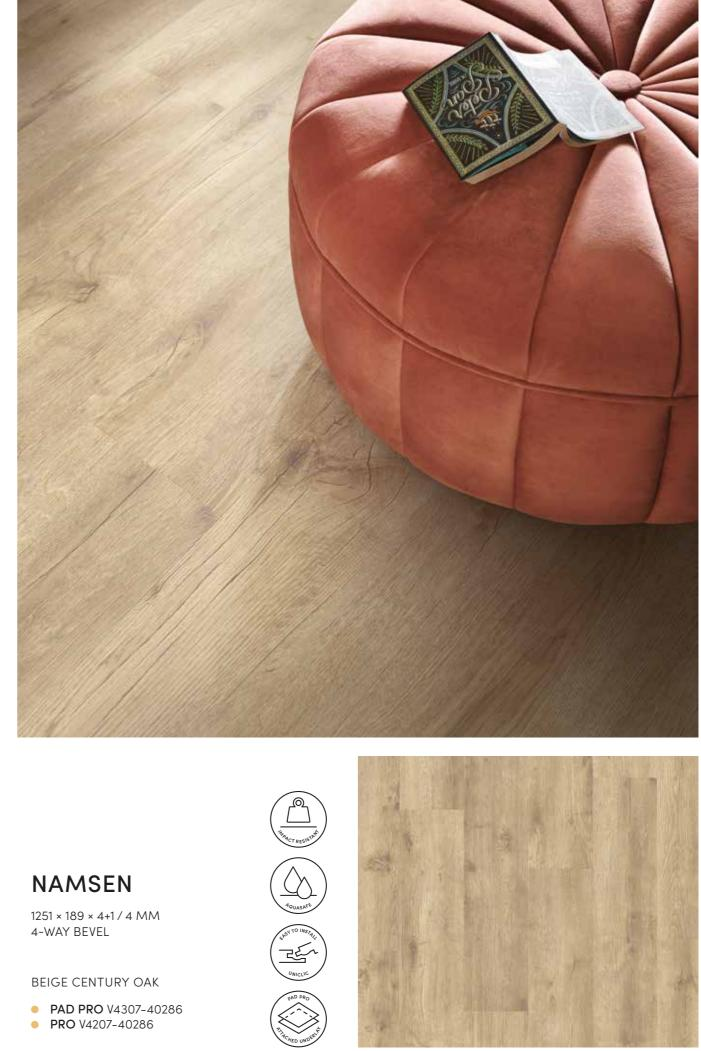
# NAMSEN

1251 × 189 × 4+1 / 4 MM 4-WAY BEVEL

CHALKED NORWEGIAN OAK

- PAD PRO V4307-40311
- PRO V4207-40311





# UNICLIC



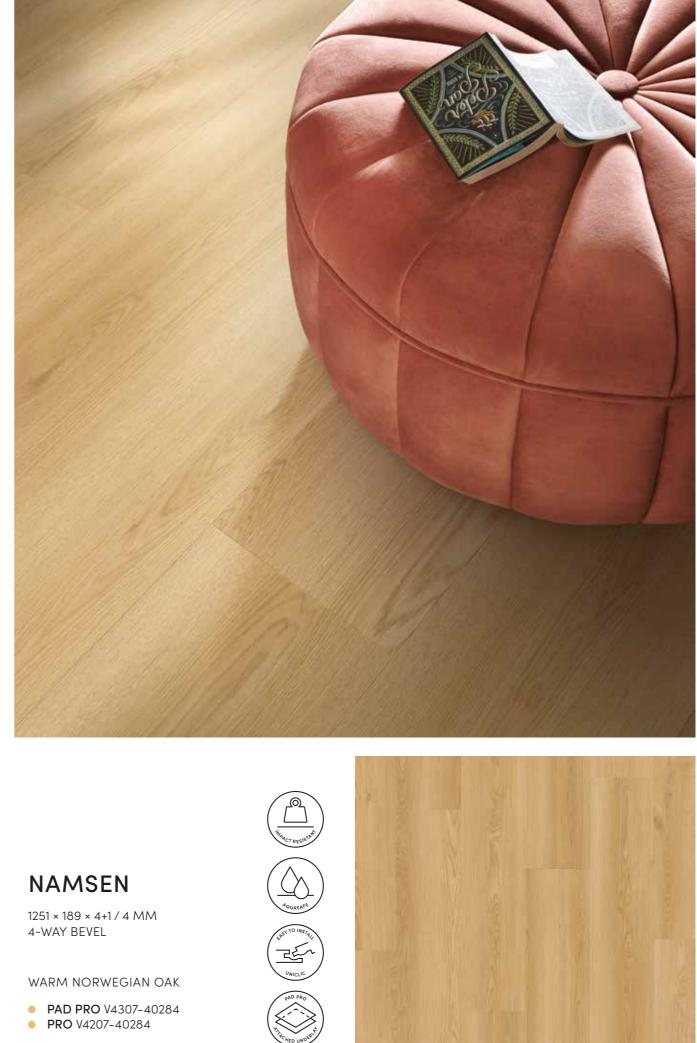
# NAMSEN

1251 × 189 × 4+1 / 4 MM 4-WAY BEVEL

LIGHT LAKELAND OAK

- PAD PRO V4307-40226
- **PRO** V4207-40226





# NAMSEN

1251 × 189 × 4+1 / 4 MM 4-WAY BEVEL

GREY NORWEGIAN OAK

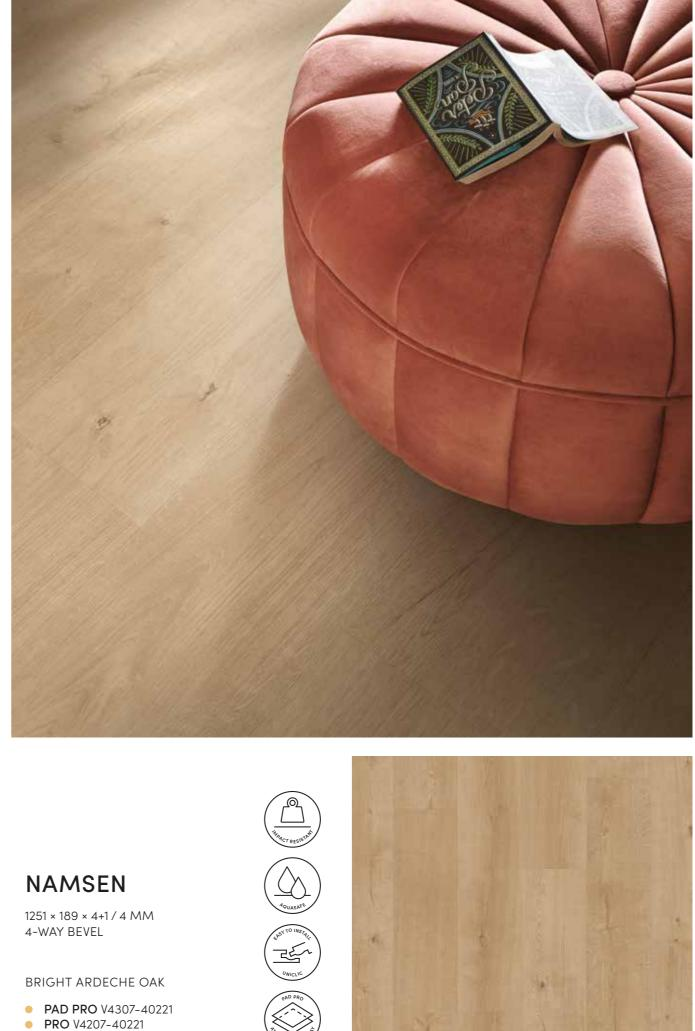
• PAD PRO V4307-40216

• PRO V4207-40216









# 

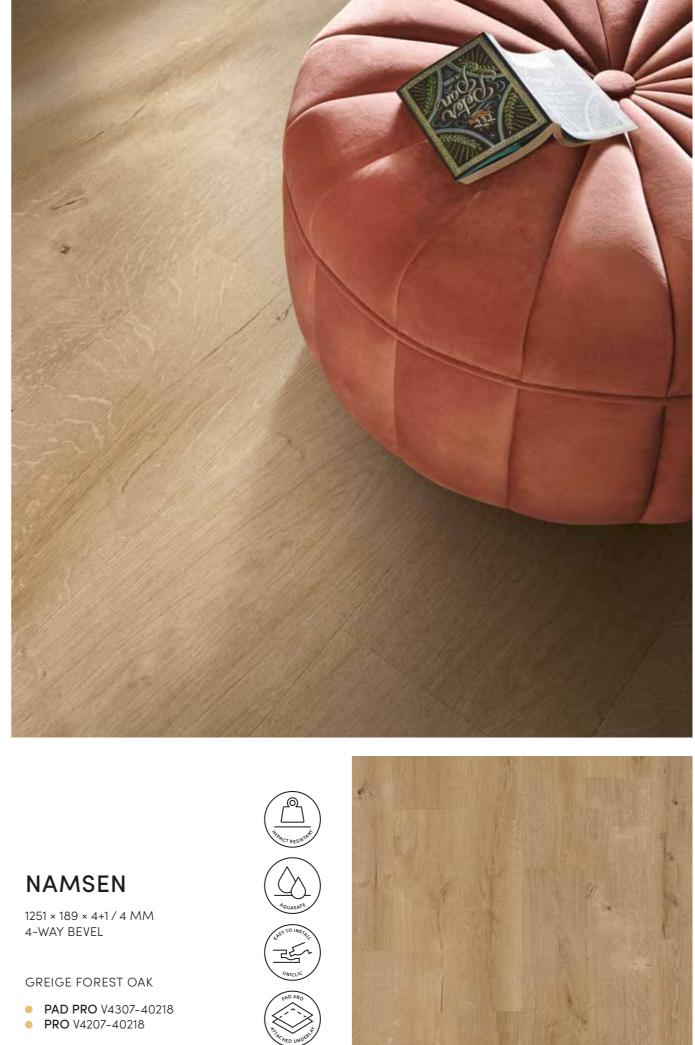
# NAMSEN

1251 × 189 × 4+1 / 4 MM 4-WAY BEVEL

SMOKED CABIN OAK

- PAD PRO V4307-40223
- **PRO** V4207-40223





# Poussafe. UNICLIC



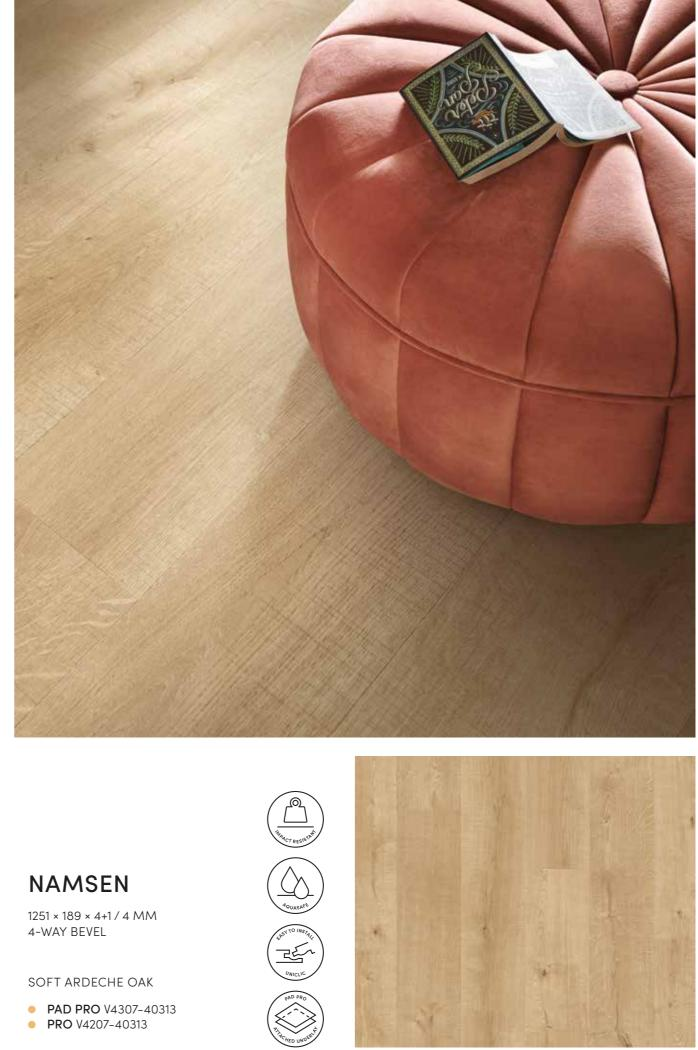
# NAMSEN

1251 × 189 × 4+1 / 4 MM 4-WAY BEVEL

BEIGE NORWEGIAN OAK

- PAD PRO V4307-40215
- PRO V4207-40215





# UNICLIC




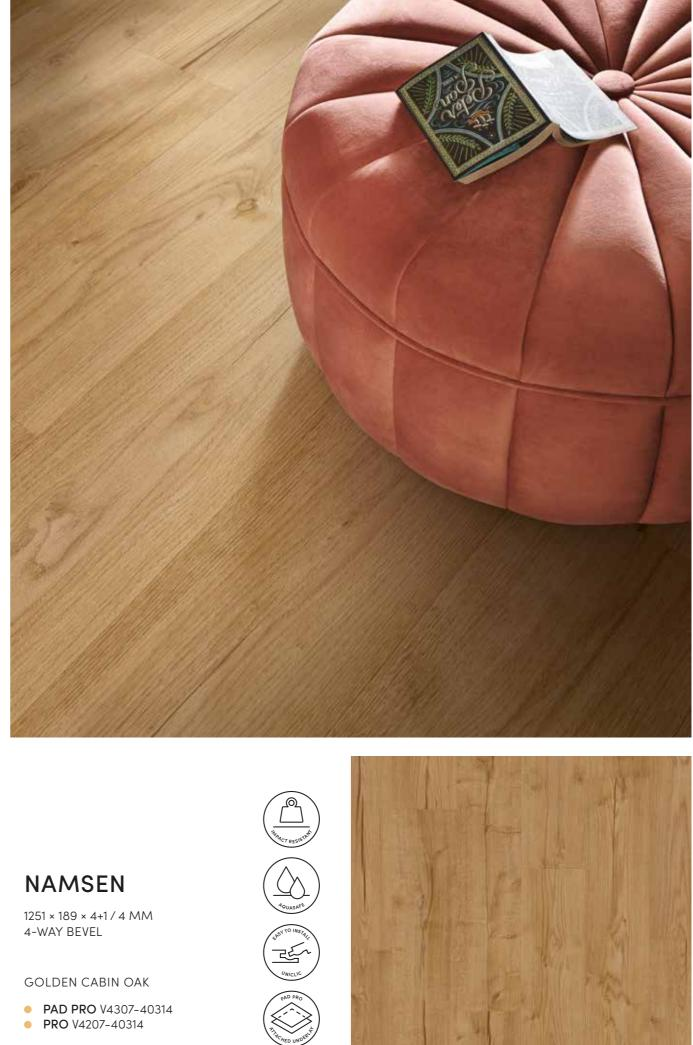
# NAMSEN

1251 × 189 × 4+1 / 4 MM 4-WAY BEVEL

NATURAL NORWEGIAN OAK

- PAD PRO V4307-40309
- PRO V4207-40309








# NAMSEN


1251 × 189 × 4+1 / 4 MM 4-WAY BEVEL


NATURAL FOREST OAK

• PAD PRO V4307-40219

• PRO V4207-40219







# 




# NAMSEN

1251 × 189 × 4+1 / 4 MM 4-WAY BEVEL

LIGHT CABIN OAK

- PAD PRO V4307-40224
- **PRO** V4207-40224






# 

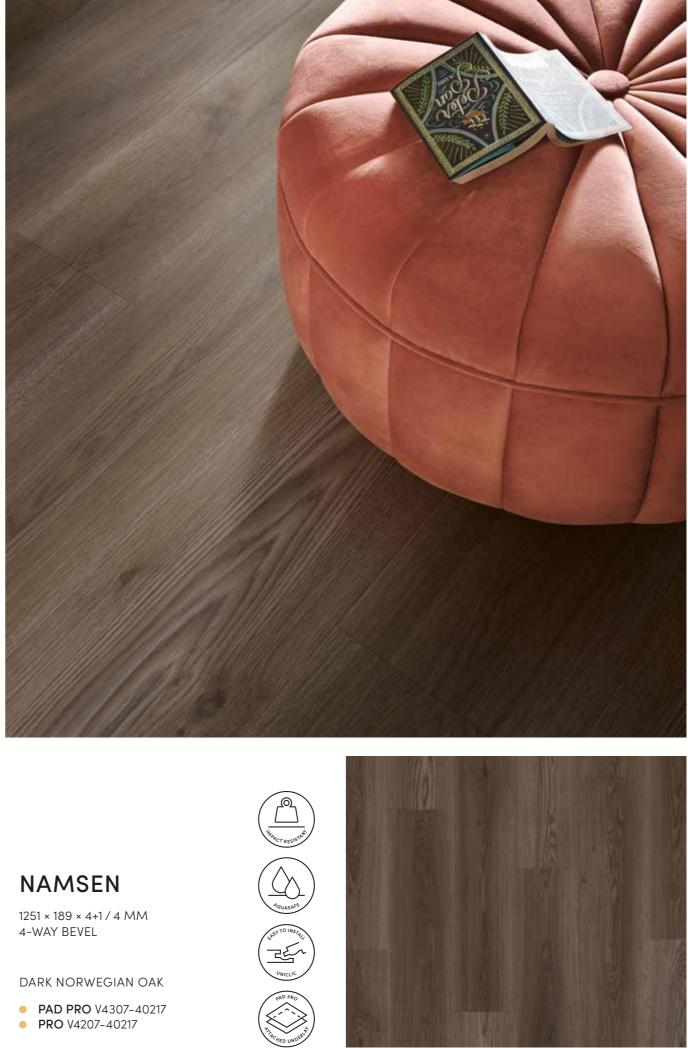
# NAMSEN

1251 × 189 × 4+1 / 4 MM 4-WAY BEVEL

NATURAL CABIN OAK

- PAD PRO V4307-40222
- **PRO** V4207-40222










# NAMSEN

1251 × 189 × 4+1 / 4 MM 4-WAY BEVEL

DARK CENTURY OAK

- PAD PRO V4307-40287
- PRO V4207-40287




VISKAN V4320-40170 BLACK ALPSTONE


# VISKAN

**PAD PRO** 610 x 303 x 4+1 MM | 4-WAY BEVEL 10 PANELS/PACK | 1,848 M<sup>2</sup>/PACK 48 PACK/PALLET | 88,718 M<sup>2</sup>/PALLET

**PRO** 610 x 303 x 4 MM | 4-WAY BEVEL 15 PANELS/PACK | 2,772 M<sup>2</sup>/PACK 40 PACK/PALLET | 110,898 M<sup>2</sup>/PALLET








# VISKAN


610 × 303 × 4+1 / 4 MM 4-WAY BEVEL

WHITE ALPSTONE

PAD PRO V4320-40169
 PRO V4220-40169








# VISKAN

610 × 303 × 4+1 / 4 MM 4-WAY BEVEL


GREY LIMESTONE

PAD PRO V4320-40172
 PRO V4220-40172





AQUASAFE





# VISKAN


610 × 303 × 4+1 / 4 MM 4-WAY BEVEL


DARK GREY LIMESTONE

• PAD PRO V4320-40174

• PRO V4220-40174









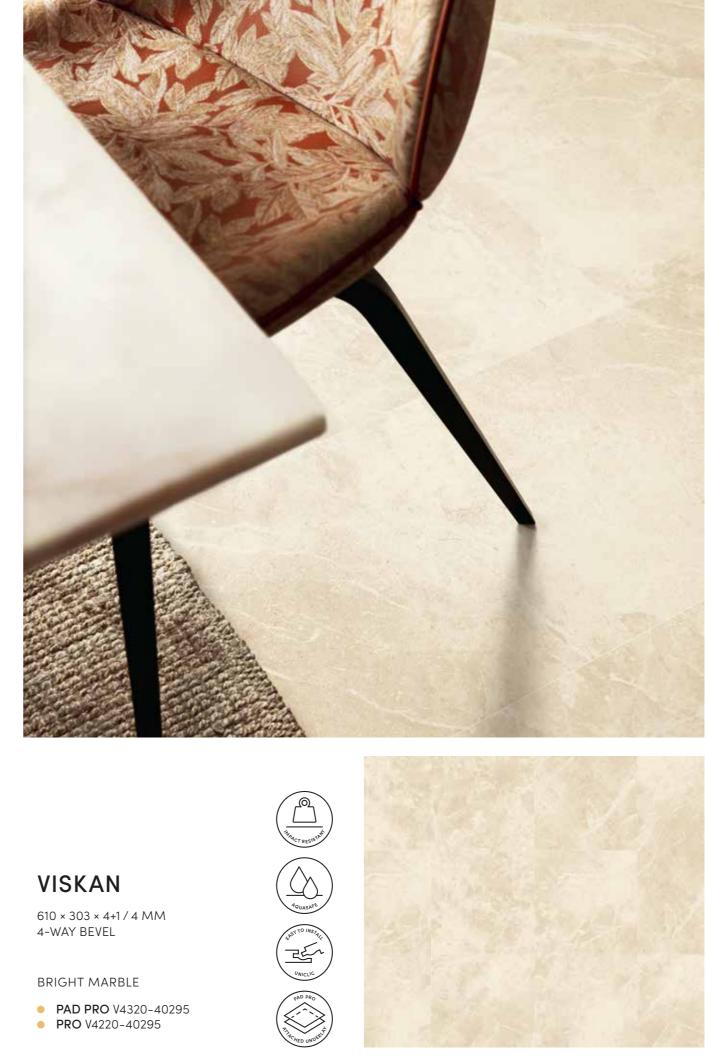
# VISKAN

610 × 303 × 4+1 / 4 MM 4-WAY BEVEL

DRY SANDSTONE

PAD PRO V4320-40298
 PRO V4220-40298









# VISKAN


610 × 303 × 4+1 / 4 MM 4-WAY BEVEL

WET SANDSTONE

PAD PRO V4320-40300
 PRO V4220-40300







# AQUASAFE




# VISKAN

610 × 303 × 4 / 4+1 MM 4-WAY BEVEL

GREY MARBLE

• PAD PRO 4320-40296

• PRO V4220-40296



# YOUR FLOOR - FINISHED IN STYLE

Choose from our wide range of accessories to give your interior that perfectly finished look. From seamless transitions to stairs or walls, silent underlays to improve your comfort or a skirting that finishes off the room in style. Details make perfection.

# UNDERLAYS (FOR NON PADDED FLOORS)

Make a great floor greater. Underlays increase walking comfort, improve your room's acoustics, avoid creaking noises and support the click system. They can be combined with underfloor heating or cooling too. No need to install a separate underlay when you choose a collection with pad attached.

# SKIRTINGS

Finish the look with colour matching skirtings, or complete your interior style with one of the many paintable white skirtings.

# PROFILES

Hide those saw cuts and give your floor room to expand with profiles. Create a smooth transition with the colour matched Incizo<sup>®</sup> profile. Or go for a metal finish.

# ALL YOU NEED TO INSTALL, FINISH AND MAINTAIN YOUR FLOOR

A vinyl floor is more than the planks you walk on. It's a complete home decor solution. That's why Pergo also offers a full line of accessories. Everything you need for trouble-free installation, finishing and maintenance.



### 1. UNDERLAYS

Enjoy walking on quiet floors without creaks? Choosing the right underlay can improve your living comfort significantly.



### 2. SKIRTINGS

Give your interior that stylish impression with skirtings that have the same look as the floor. You can also go for the white and paintable skirtings to match the colour of the wall.



### 3. EXPANSION PROFILES

Floors in connecting rooms melt together thanks to a colour matched expansion profile. Read on about our Incizo® 5-in-1 solution on page 80.



### 4. ADAPTER & END PROFILES

An elegant way to make a transition when vinyl floors meet other surfaces. Use an end profile between vinyl and windows and an adapter profile between vinyl and lower floor surfaces. Available in our Incizo® 5-in-1 solution.



### 5. STAIR COVERS

Pergo's flooring is an excellent choice for staircases. Stair covers provide an elegant finish to each step.

# **UNDERLAYS**

Make a great floor greater. Select an underlay before installing your new vinyl floor. Besides creating a level floor, underlays increase walking comfort, improve your room's acoustics and avoid creaking noises. The walking sound reduction table indicates how much sound is reduced in the room. The impact sound reduction table will tell you how much sound is reduced to the rooms below. What's most important in your home? Regardless of which underlay you choose, you can rest assured you've made a sustainable choice. No need to install a separate underlay when you choose a collection with pad attached.



COMFORT UNDERLAY Sustainable all-round underlay made of recycled PET flakes. Comfort underlay is suitable for any room, has a very good allround sound reduction and is compatible with underfloor heating or cooling. Thickness: 1,15 mm. 15 m<sup>2</sup> / roll.

PGVUDLCOMFORT15

Walking sound reduction Impact sound reduction



HEAT UNDERLAY\* Recommended underlay for rooms with direct sunlight (large windows) and the best choice for underfloor heating. Heat underlay is composed of renewable raw materials, such as plant-based oils and natural occurring fillers, which makes it a truly sustainable choice.\*\* It has a very good sound reduction and it's also compatible with underfloor cooling. Thickness: 1,55 mm. 10 m<sup>2</sup> / roll. PGVUDLHEAT10

....

 $\bullet \bullet \bullet \circ \circ$ 

Walking sound reduction Impact sound reduction



TRANSIT UNDERLAY Ideal underlay for first floors and apartments, offering the best impact sound reduction to neighbouring rooms. Our Transit underlay is a sustainable choice as it's mainly made of recycled PET flakes. It's also compatible with underfloor heating or cooling. Thickness: 1,20 mm. 15 m<sup>2</sup> / roll. PGVUDLTRANSIT15

```
Walking sound reduction
Impact sound reduction
```

 $\bullet \bullet \bullet \circ \circ$ ....

\* For commercial use it's mandatory to use the Heat Underlay in combination with Namsen pro and Viskan pro.

 $\bullet \bullet \bullet \bullet \circ$ 

 $\bullet \bullet \bullet \bullet \circ$ 

\*\* Cradle to Cradle Certified® products are awarded certification based upon their performance across five critical areas of sustainability: Material health, Product Circularity, Clean Air & Climate Protection, Water & Soil Stewardship and Social Fairness.

# SKIRTINGS

When it comes to vinyl flooring, beauty really is in the details. What would the new living room floor be without the skirtings to match?



STANDARD SKIRTING 2400 × 12 × 58 mm Colour matched with floor. Surface: wear and scratch-resistant. Core: HDF. PGVSK(-)

er, go to pergo.com



PAINTABLE SCOTIA 2400 × 17 × 17 mm Paintable, or can be left white. Not suitable for wet areas. Core: MDF. PGSCOTPAINTA





PAINTABLE PARQUET SKIRTING 2400 × 14 × 77 mm Paintable, or can be left white. Not suitable for wet areas. Core: MDF.

PGPSKPAINTA

PAINTABLE COVER SKIRTING 2400 × 16 × 129 mm For easy and fast renovation. Covers existing skirting. Paintable, or can be left white. Not suitable for wet areas. Core: MDF.

PGISKRCOVER



PAINTABLE WATERPROOF LARGE SKIRTING 2400 × 15 × 80 mm Paintable, or can be left white. Use the Foamstrip and Agua Sealant to obtain a watertight finish. Core: polystyrene. PGHSK80PAINT



PAINTABLE STANDARD SKIRTING 2400 × 12 × 58 mm Paintable, or can be left white. Not suitable for wet areas. Core: MDF.







PAINTABLE WATERPROOF MEDIUM SKIRTING 2400 × 13 × 58 mm Paintable, or can be left white. Use the Foamstrip and Aqua Sealant to obtain a watertight finish. Core: polystyrene.


PGHSK58PAINT

# **5 PERFECT FINISHES IN 1 SINGLE PRODUCT**

Incizo®-patented profiles that perfectly match your vinyl floor colour. Simply cut the profile to the shape you need. An all-in-one solution that provides a seamless result.



FULL PROFILE TO BE CUT 2000 × 45 × 8 mm Colour matching with floor. PGVINCP(-) er, go to pergo.com




ADAPTER PROFILE 2000 × 45 × 8 mm To cover the expansion joint between a higher and a lower floor.



END PROFILE 2000 × 19 × 8 mm To cover the expansion joint between floor and e.g. wall, window or threshold.



TRANSITION PROFILE 2000 × 38 × 8 mm To cover the expansion joint between floor and e.g. carpet.



EXPANSION PROFILE 2000 × 38 × 8 mm To cover the expansion joint between two floors of the same height.



INCIZO® ALUMINIUM SUBPROFILE FOR STAIRS 2000 × 33 × 17 mm

THE INCIZO® SUBPROFILE Is required for stair application and has to be ordered separately. Not compatible with Namsen and Viskan. NEVINCPBASE1



# METAL PROFILES

Slim and elegant profiles in wear and scratch resistant aluminium to finish of expansion gaps or staircases.





ADAPTER PROFILE 2000 × 38 × 7 mm To cover the expansion gap between a higher and a lower floor. Surface: aluminium. Available in different colours: Silver, Coffee, Clay and Champagne.

NEVADPSILV NEVADPCOFF NEVADPCLAY NEVADPCHAM

and Champagne. NEVEXPSILV NEVEXPCOFF NEVEXPCLAY

NEVEXPCHAM

EXPANSION PROFILE

2000 × 34 × 7 mm



MULTIFUNCTIONAL PROFILE SILVER 1860 × 47 × 16 mm The Pergo multifunctional profile can level height differences for a smooth transition on to any other type of floor. Suitable for height differences of 0 – 12,3 mm. Surface: aluminium. PGPRSILV

For more information about Incizo® profile please visit our webpage.











END PROFILE 2000 × 24 × 7 mm To cover the expansion gap between floor and e.g. wall, window or threshold. Surface: aluminium. Available in different colours: Silver, Coffee, Clay and Champagne.

NEVENPSILV NEVENPCOFF NEVENPCLAY NEVENPCHAM

# NEW: MATCHED RIGID STAIR COVER

Give your staircase a fresh look with easy-to-install stair covers. These durable yet elegant stair covers are made from floor planks, which guarantees a 100% seamless matching fit with your floor. Only available for Namsen, Glomma and Vorma\* floors.

QUICK AND EASY INSTALLATION A really fast way to install with Multiglue.

COLOUR MATCHED FINISH Use the same staircover as your floor to give your home that seamless look.

SCRATCH AND WEAR RESISTANT A stair that will keep its good look years and years to come.





VINYL STAIR COVER - BULLNOSE

the colour matches 100%.

For full article number, go to pergo.com



PAINTED RISERS INSTALLATION Install just the treads and paint the rest in the same colour as the wall.





Durable vinyl tread cover with a bullnose stair nosing to cleanly finish

your stairs. Since Stair Covers are made of your floor's material,

PGVSTRBMP(-) 1474 x 136 x 54 mm (for Glomma) PGVSTRBSP(-) 1231 x 113 x 54 mm (for Namsen and Vorma)



1. FOAMSTRIP 15 m x 8 mm x 5 mm

2. AQUA SEALANT 310 ml PGKITTRANSP

\*To install the staircovers in combination with a Vorma floor, you will need Namsen planks with the equivalent decor, to complete your stair solution. For full description, advice the staircover installation instructions on pergo.com. Only available for wood decors, not stone decors.

# GIVE THE FLOOR AND STAIRS THAT SEAMLESS LOOK

# WATER RESISTANT MADE EASY

Installing a water resistant floor is really easy. Follow the steps below and get your vinyl floors ready for splashes, damp and the kids indoor water games.

Only suitable for Rigid vinyl.

TWO STEPS TO GIVE YOUR FLOOR A WATERTIGHT FINISH.

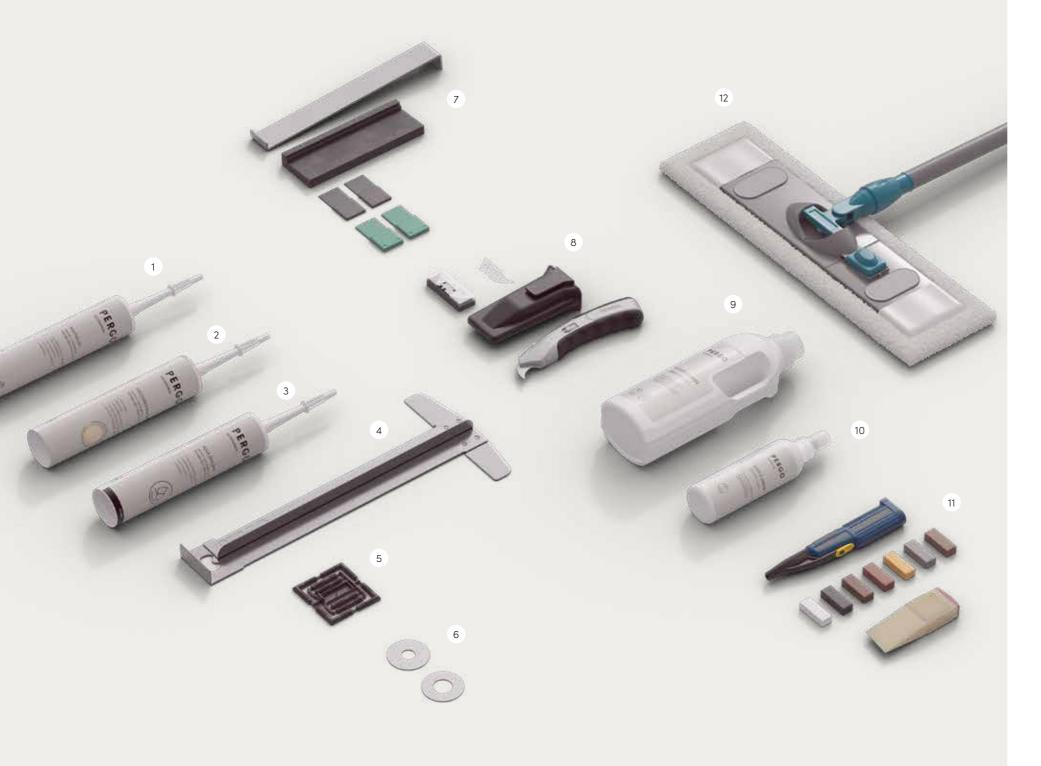
An elastic filler for gaps around the floor perimeter.

NEVRFOAMSTRIP15

Transparent silicone to combine with the Foamstrip for a watertight finish of your floor. One tube for 15 m.

# A TOTAL FLOOR SOLUTION

Pergo vinyl flooring is well known for being easy to install. Naturally, we have all the accessories you need to do the job with ease and to keep your floor in perfect condition.



# 1

MULTIGLUE 290 ml

This multifunctional glue is your trusted companion while installing all Pergo accessories, whether it's skirtings or profiles - this glue is the perfect match. One tube glues 15 running metres of skirtings. PGGLUE290

# 2

## COLOURED SEALANT

310 ml Acrylic-based paste for a beautiful finish between skirtings and walls. Available in 14

different colours. One tube for 15 running metres. PGKIT(-)B

, cle number, ao to perao.com

# 3

AQUA SEALANT 310 ml

Transparant silicone to use on top of the Foamstrip for a watertight finish of your floor. This is necessary to take advantage of our water resistance warranty. One tube for 15 running metres. PGKITTRANSP

# 4

INSTALLATION SET Installation set that contains a tapping block, a metal crowbar and spacers in two sizes (2 × 18 = 36 pcs) to quickly install your floor without damaging it. PGTOOL

EXTRA SPACERS 48 pc PGSPACER

# 5

PLUGS FOR SKIRTINGS The easy way to connect skirtings, even in corners. 24 connecting plugs for inside or outside corners, 24 connecting plugs for straight stretches. NEPLUG

# 6

PIPE COVERS 2 pc / pack These stainless steel covers finish your pipes and heating elements neatly. Inner diameter: 18 mm. Outer diameter: 54 mm. PGPCINOX18 Inner diameter: 22 mm. Outer diameter: 54 mm.

PGPCINOX22

# 7

VINYL INSTALLATION TOOL

This tool can be used in two ways: it helps you to precisely cut your vinyl floor with the Vinyl knife, while it protects your hand, and it allows you to easily install your floor in hard-to reach places thanks to the lever function. PGVTOOL

# 8

### VINYL KNIFE

Sturdy and professional utility knife ideal for cutting curves and shapes out of your vinyl floor. It contains 5 ultra-sharp and curved blades. For an optimal result, you can combine it with the Vinyl installation tool.

PGVKNIFEB

REFILL SET FOR VINYL KNIFE This refill pack contains 40 blades for the Vinyl knife. They are packaged in a solid and safe metal box.

NEVKNIFEREFILL40

# 9

FLOOR CLEANER 11

This product thoroughly cleanses your floor, protects the surface and helps preserve its original appearance. It's biodegradable which makes it a truly sustainable choice. Floor cleaner has been specifically developed for Pergo floors.

PGCLEANECO1000

# 10

SPOT CLEANER 250 ml This product removes even the most persistent stains, such as those from permanent markers, paint, red wine, kitchen spills and more. Spot cleaner has been specifically developed for Pergo floors

PGSPOTCLEAN

# 11

REPAIR KIT A quick and easy way to repair damaged planks in colours that match your Pergo floor. Contains 1 melting knife, 1 comb and 7 wax blocks. For more information on how to mix colours visit pergo.com.

PGREPAIR

## 12

CLEANING KIT High-quality mop set with extra-long ergonomic handle and a mop cloth holder with practical Velcro fastener. You can wash the microfibre mop up to 60°C. PGCLEANINGKIT





Product images may differ from actual product. The availability of products, or the products themselves, may change at any time without notice. With reservation for errors. Contents © 2023 by Unilin by – division flooring. All Rights Reserved. The contents of this brochure may not be reproduced in whole or in part without prior written permission from the publisher. For consumer questions and retailers visit pergo.com.

Pergo is a quality product produced by UNILIN BV, division flooring, Ooigemstraat 3, 8710 Wielsbeke, Belgium

